Pick and Place Robotics in ROS

Katherine Scott Co-Founder Tempo Automation katherine@tempoautomation.com @kscottz




Overview

- What's the problem
- What we're doing
- · How it works
- Lessons from manufacturing world
- Pain points

Surface Mount Device Printed Circuit Board (SMD PCB)



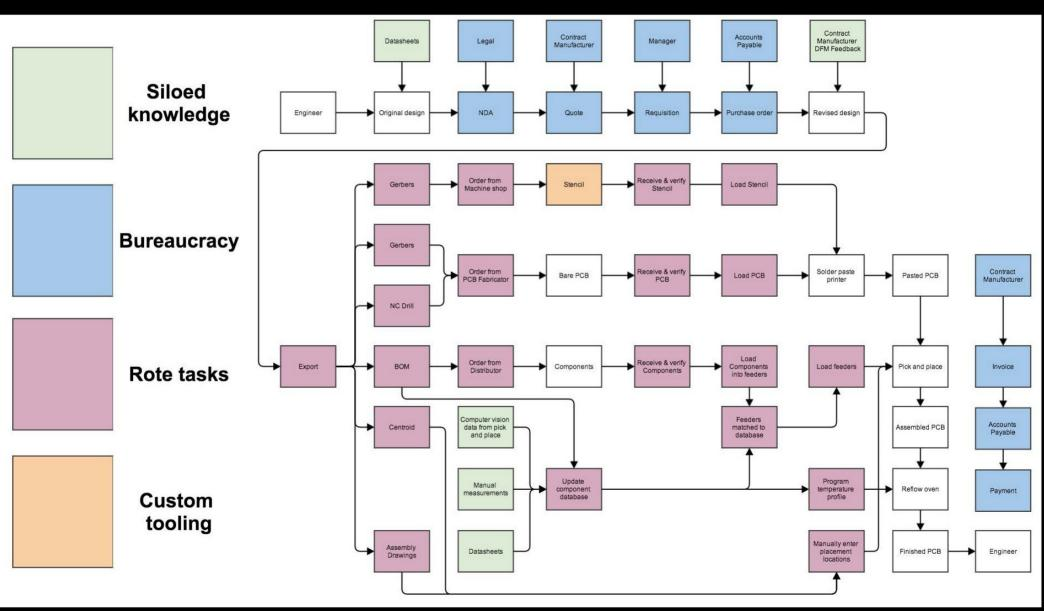


About the size of a grain of rice

How people think these things are made...



How it really happens



Hand Prototyping

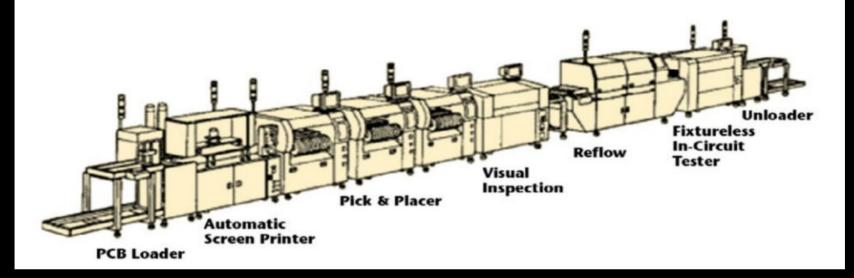


• Error prone

• "Like driving the 101 at rush hour"

• Time consuming and expensive


Contract Manufacturer



Slow and/or expensive

Research and contracting overhead

Design file massaging by engineers



What it is?

- XYZ Gantry with dedicated motion controller
- Headless uITX PC running ROS/Ubuntu
- End Effectors: dual pick tips
- Two cameras for feedback
- · No feeder mechanisms cut tape

A bit of background


• Working on this a little over a year.

• First three iterations all in Meteor/JS/Python

• In June we said, this robot needs to be smarter.

• Now pure python and C++ in ROS

How does it work?




- Export your design file.
- Robot looks for parts and board fiducials
- Validate the design.
- Picks up each part.
- · Inspects it to correct position orientation
 - · Place it.

Movie Time



TinyG – Motion Controller



OPEN HARDWARE AND SOFTWARE!!!

TinyG

• Talks over serial over USB

• Speaks gCode and mCode wrapped in json

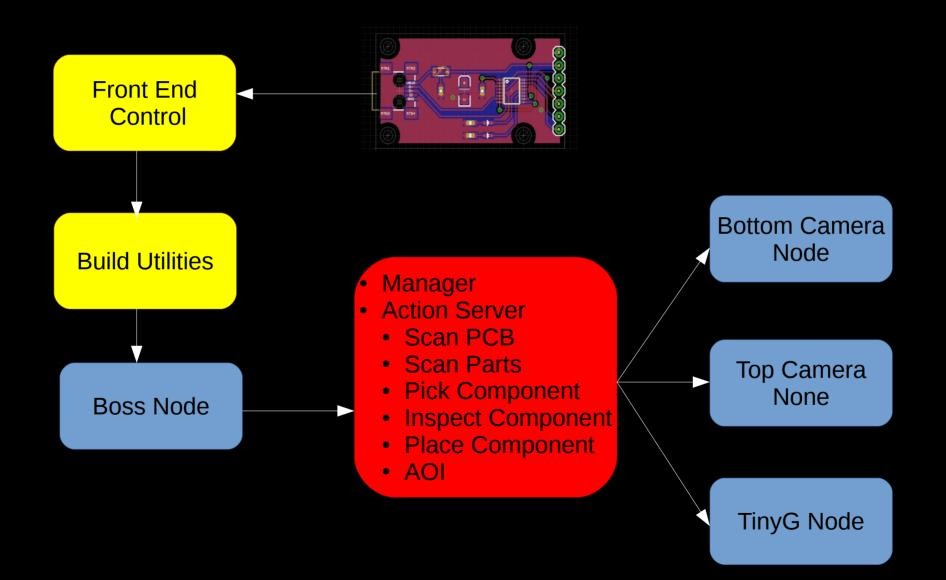
• Does real time motion control on the fly


• Allows for control of velocity, jerk, etc.

How we use TinyG

- Implement a subset of gcode and mcodes in a python wrapper
- All gcode commands are synchronous, KISS
- Robot runs g codes as ROS service.
- Robot publishes state updates a 50Hz

How it works






Computer Vision

- Custom message with part/tape description
- Includes tape type, part dimensions, package, etc
- Lots of multi-level detection. E.g. find tape "wells" then part.
- $\cdot\,$ All CV is keyed on part data for top and bottom with catch all generics.
- Mostly written in pure python so we can pop data into and out of ipython
- Strategy allows us to create a database of custom part data.

End Effectors




User Interface

- Original robot was all web based and headless
- · THIS IS THE WAY FORWARD
- Linux, OSX, windows, whatever...
- Looking forward to really working out robot web tools.

This is a process – lots of lessons Mark I



Mark II



Mark III




Engineer Cost Last: Cameras



Cheap DIY ring light.

Engineer Cost Last: Computing

BeagleBone Black



MiniITX



Minnow Board Max



Lesson: we have a shop for that

- Network to find people and places for every task
 - Sheet Metal
 - · 3D Printing
 - Powder Coat
 - Machining
 - · Acrylic / Plexi
 - Same day parts
 - · General Labor
 - · PCB/CM

• Track lead time, suggestions, contact, price.

Cabling can kill you.

- Label everything both end
- Cable braiding / binding / harnessing
- Solid core versus stranded
- Right gauge for the job
- Strain relief: electrical connections != mechanical connections Build break out boards.
- Wire to wire connectors for serviceable parts. Minimize the items in your BOM
- Track everything in your BOM

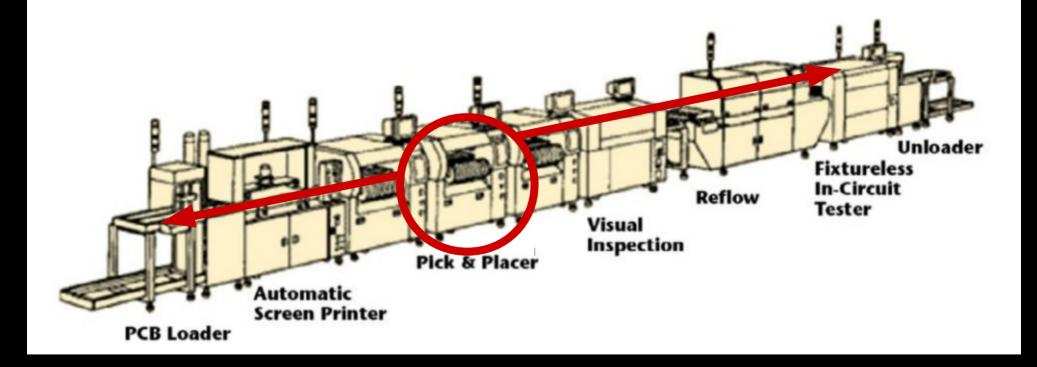
Lesson: Play Well with Others





- Building the robot is easy
- Getting data into the robot is hard.
 - · CAD standardization is a mess

Lesson: Modularity Reduces Scope



Current Pain Points for Manufacturing

· Getting data out of CAD

- Yes there is open source...
- But industry doesn't use open source.
- This is not just EECAD
- Similarly industry PLC buses are lacking (modbus,profibus)
- Minimal Standardization
- Huge supply of useful data.

Current Pain Point – Data

- Bagging in ROS is incredible.
- · But...
- Bagging is not a database for web persistence, QC, or learning over LONG times.
- Database would be swell
 - Archive information, particularly binary
 - Search through the binary and data
 - Play with data in iPython
 - Spin up roscore squirt data to a node / simulator

Industrial 3D at Micro Scale

- Depth sensors are great, and our application could benefit from them.
- Nothing works at the sub mm level.
- Need high accuracy stereo
- Structured light / laser scanning.



- Come help us
- Prototyping ROS hardware?

